Product data sheet

Miniature connectors

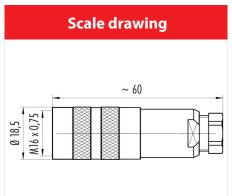


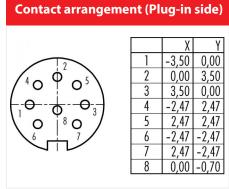
Product description M16 IP67 female cable connector, Contacts: 8 DIN, 4.0 - 6.0 mm, shieldable, crimp (Crimp contacts must be ordered

separately), IP68, UL, AISG compliant

M16 IP67 series 423 Area Order number 99 5172 700 08







You can find the component part drawing and assembly instructions on the next page.

Technical data

General values

Connector design Connector locking system Termination

Wire gauge (mm)

Cable outlet Upper limit temperature Lower limit temperature Customs tariff number Packaging Unit

Cable data

Approval 1 Approval 2 female cable connector

screw

crimp (Crimp contacts must be ordered separately) see crimp contacts under

accessories 4.0 - 6.0 mm

100°C - 40 °C

85369010 50

UL

AISG compliant

Electrical values

Rated current (40 °C) 5 A Rated voltage 60 V Rated impulse voltage 500 V Pollution degree Overvoltage category Insulating material group Ш Insulation resistance $\geq 10^{10} \, \Omega$ shieldable EMC compliance Degree of protection **IP68** IP67

Material

Mechanical operation

Contact material

Contact body material REACH SVHC

depending on crimp contact (accessory)

PBT (UL94 V-0) CAS 7439-92-1 (Lead)

> 500 Mating cycles

Product data sheet

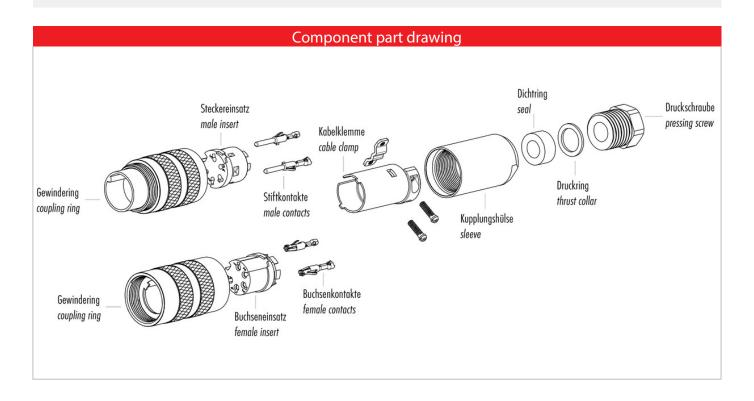
Miniature connectors

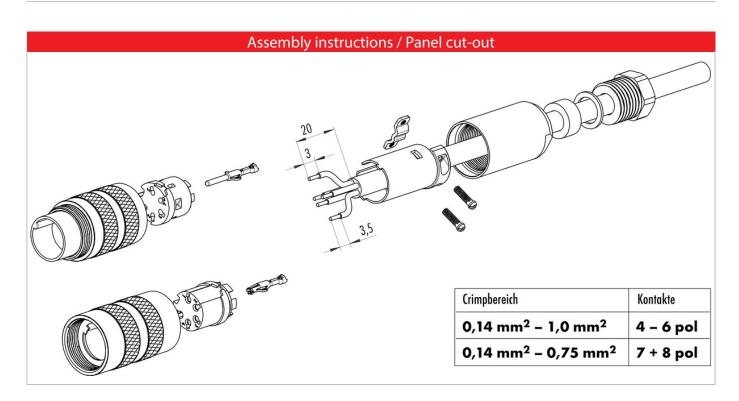


Product description M16 IP67 female cable connector, Contacts: 8 DIN, 4.0 - 6.0 mm, shieldable, crimp (Crimp contacts must be ordered

separately), IP68, UL, AISG compliant

Area **M16 IP67 series 423**Order number **99 5172 700 08**





Product data sheet

Miniature connectors



Product description M16 IP67 female cable connector, Contacts: 8 DIN, 4.0 - 6.0 mm, shieldable, crimp (Crimp contacts must be ordered

separately), IP68, UL, AISG compliant

Area **M16 IP67 series 423**Order number **99 5172 700 08**

Security notices

The connectors are designed for use in plant, control system and electrical equipment. The end user is responsible for checking whether the connectors are suitable for use in other applications.

Connectors with degree of protection IP 67 and IP 68 are not suitable for use under water. When used outdoors, the connectors must be separately protected against corrosion. For further information about IP degrees of protection refer to 'Technical support' in the Download Centre.

To lock the cable connector to the equipment connector, the threaded ring is tightened until it is 'finger-tight' (approx. 50 cNm).